

### SECURITY DOOR CONTROLS

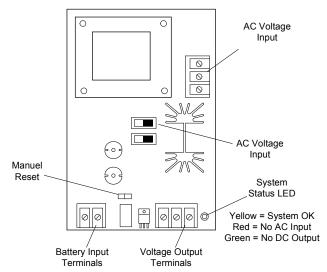
801 Avenida Acaso, Camarillo, Ca. 93012 (805) 494-0622 • Fax: (805) 494-8861

www.sdcsecurity.com • E-mail: service@sdcsecurity.com

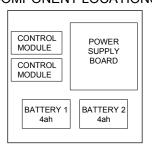
# SPECIAL APPLICATIONS POWER SUPPLY INSTALLATION INSTRUCTIONS

MODEL 602RF



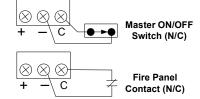


### COMPONENT LOCATIONS



STANDARD BOX

MAIN SYSTEM ON-OFF OR FIRE PANEL CONNECTION



Min. Switch OR Contact Ratings 100mA @ 30vdc

Figure C

#### POWER SUPPLY SPECIFICATIONS

Input Voltage: 115/230 VAC @ 60hz Input Current: 0.8 amps Max.

Output Voltage: 12/24VDC (Special Applications)

Burglary Use:

**Output Voltage Ranges:** 

12 V Operation: 9.2 – 12.0 VDC 24 V Operation: 21.2 – 24.0 VDC

Output Current: 1.0 amps Ripple Voltage: 0.05 Volts Max

Battery Charger Max Current: 0.25 amps Maximum recommended battery size: 4ah (Replace batteries every three years)

To determine standby battery capacity, refer to Batter Discharge table (INST-BDT).

**Compatible UL listed Fire Devices:** 

Smoke detector manufactured by ESL, Model 521B,

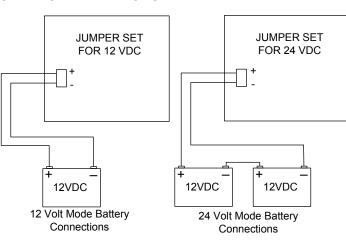
521BXT with Model 506 module.

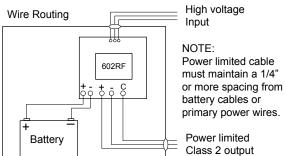
Suitable Uses:

Electric Lock Power Supply Access Control Power Supply Burglar Alarm System Power Supply Fire Protective Signaling Service

NOT INTENDED TO POWER A LOCAL BURGLAR ALARM INDICATING DEVICE.

**TEST UNIT YEARLY** 



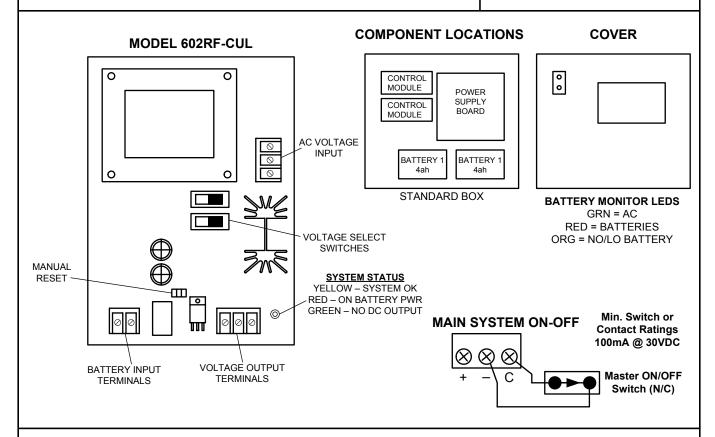




## **Security Door Controls** 801 Avenida Acaso, Camarillo, Ca. 93012

801 Avenida Acaso, Camarillo, Ca. 93012 (805) 494-0622 • Fax: (805) 494-8861 www.sdcsecurity.com • E-mail: service@sdcsecurity.com SPECIAL APPLICATIONS POWER SUPPLY INSTALLATION INSTRUCTIONS

MODEL 602RF-CUL





Input Voltage: 115 VAC @ 60hz Input Current: 0.8 amps Max.

Output Voltage: 12/24VDC (Special Applications)

Burglary Use:

Output Voltage Ranges:

12 V Operation: 9.2 – 12.0 VDC 24 V Operation: 21.2 – 24.0 VDC

Output Current: 1.0 amps Ripple Voltage: 0.05 Volts Max.

Battery Charger Max. Current: 0.25 amps Maximum recommended battery size: 4ah Recommended Battery: SDC Model RB12V4

(Replace batteries every 3 years)

To determine standby battery capacity refer to Battery Discharge Table (INST-BDT).

Suitable Uses:

Electric Lock Power Supply Access Control Power Supply

**TEST UNIT ANNUALLY** 

